2025/09/09 20:04 1/5 2.02.03 Job

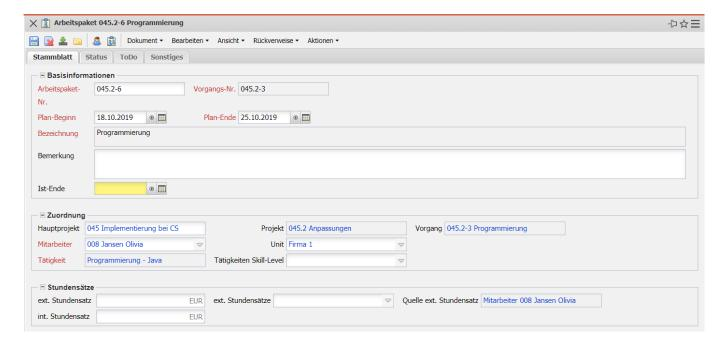
Back Home Next

2.02.03 Work Package

The mask **work package** manages the individual work packages of the projects. Work packages are the lowest level in the work breakdown structure and assign exactly one employee an activity (task/operation) for which this employee is responsible within the project. A work package can be assigned to a sub-project as well as to a super- and/or main project. This mask shows the time period, the planned effort and the already invoiced time of the work packages, as well as the actual end. For online time recording, it is possible to sort the work package either by priority or due date (plan end).

The screen consists of the following elements:

Master Sheet

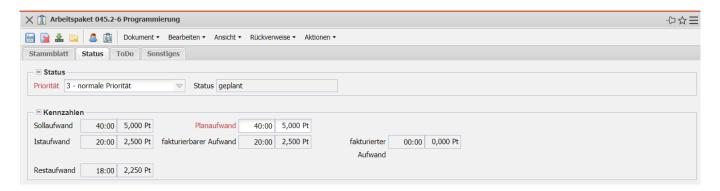


• Basic Information:

- Work Package and Process Number: hese alphanumeric fields are the numbers of the defined work packages and are usually derived from the corresponding project number.
- Plan Start/Plan End: The plan start field indicates the start for processing the work package and is determined by the plan start of the assigned project start. The Plan end field indicates the due date of the work package and is preset with the plan end of the project end.
- Description: This field indicates the work package description.
- Comment: This field allows you to enter comments on the work package.
- Actual End: This field indicates the completion date of the work package. The work
 package must be completed by the processor or project manager after the tasks have
 been completely processed. A work package must be completed either in the document
 itself or from the time recording component.
- Association:
- Main Project: This field is used to enter the main project.

- **Project:** This field defines the project to which the defined work package belongs. A work package can be assigned to both a main project and a sub-project. The projects can be defined and changed in the document type Projects. Remark: A work package does not necessarily have to be assigned to a project; however, work packages without a project are only considered for employee-related evaluations and not for project evaluations.
- **Process:** Linking the work package to the corresponding task.
- **Employee:** This field defines the processor of the work package. The employees can be defined and changed in the document category Employees. Using this assignment, the system will only display the work packages for which the employee is responsible and which have not yet been completed, to each employee during service entry.
- **Unit:** A unit responsible for the work package can be entered here. In the next version, the work package can also be assigned to this unit only. This organizational unit is defined in the unit mask.
- **Activity:** This field defines the activity of the employee within the work package. This activity usually determines cost and pricing and is also used for the suggestion system. The activities can be defined and changed in the document category Activities.
- Activity Skill Level: Currently not used in the standard version.
- Hourly Rates:
 - **Ext. Hourly Rate:** Here you can enter the external hourly rate of the work package if the hourly rate differs from the normal pricing.
 - **Ext. Hourly Rates:** If the hourly rate differs from the normal pricing, you can enter the external hourly rate for the work package here.
 - Source Ext. Hourly Rates: This field shows which external hourly rate is used for this work package.
 - Int. Hourly Rates: The internal hourly rate of the work package can be entered here if the hourly rate differs from the normal cost determination. For example, for work packages of external employees, travel times or on-call times.

Status



- **Status:** In this field you can enter the processing status for the work package. The following selections are possible (Completed, Entered, In work, Late). This field can be filled by the user.
 - Priority: This field indicates the priority of the selected work package. The higher the
 priority, the higher the work package is displayed (if the display is to be based on the
 priority criterion).
- Key Figures:
- Target Effort: This field is determined by the system during planning and defines the expected

2025/09/09 20:04 3/5 2.02.03 Job

project duration in hours or days. During planning, this value is updated (analogous to the planned effort) and when planning is completed (status transition to "advance work" or "active"), this value is not changed.

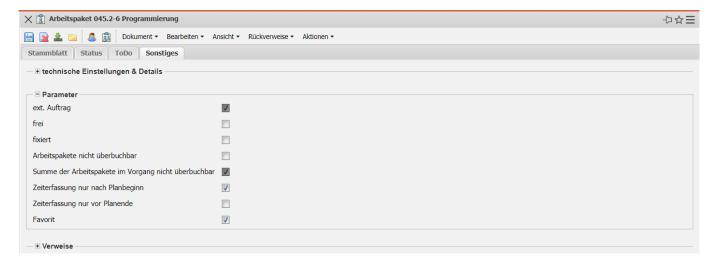
- **Planned Effort:** This field defines the estimated net time effort of the work package. The cumulated plan values of all work packages of a project are the basis for costing and controlling (plan/actual comparisons).
- **Actual Time:** The content of this field shows how many hours have been posted to this work package so far in the time recording component.
- **Billable Effort:** This value shows the billable effort of the work package. This value can be entered in the time recording component or in the ""Billable Hours"" dialog.
- **Billed Effort:** This field displays the number of hours that have already been billed in the invoices for the project. This field is determined automatically when the invoice is billed.
- **Remaining Effort:** This field shows the last defined remaining effort in hours from the TimeTracker entry component. The value from the work packages is cumulatively transferred to the projects.

To Do



- Status: The status of the first to do created is entered in this field. If the first to do has one of
 these statuses (Created, In process, Completed, Cancelled), it is also displayed in the upper
 "Status" field. If the status of the first to do is changed, the status in the upper field also
 changes.
- **ToDos:** Any number of to-dos with different specifications can be created in these fields.

Miscellaneous



- Technical Settings & Details:
 - **int. Key:** This numeric field uniquely identifies the work package. This number is proposed by the system.
 - Resource: If a particular resource is required for the work package, you can select it

here.

• Parameters:

- External Order: This field indicates whether the work package is external, that is, billable. If the selection box is activated, the selected work package is an external task, otherwise it is an internal one. This selection is preset for all work packages for external projects. Example: An external development sub-project contains a "Test" work package which is not to be billed to customers. The external indicator is then not set for the work package.
- **Free:** This element marks the work package as a free task. If this indicator is set, any employee can, in principle, adopt this work package in the time recording component (TimeTracker).
- Fixed: This checkbox can be used to specify that the work package is fixed. This
 functionality is required for top-down planning or when fixing projects in project planning.
 This functionality is used within forward or backward planning to protect these elements
 from being shifted (see also Section Scheduling).
- **Work Package cannot be overbooked:** If this field is set, an entry about the planned effort in the time tracker is prevented by a corresponding message.
- Total Work Packages in the Process cannot be overbooked: This indicator controls
 the properties of the work packages in the operation. If this indicator is set, you can only
 enter data for the work packages in the time tracker as long as the planned effort has not
 been exceeded.
- Time Recording only after Plan Start: This indicator controls the properties of the work packages in the project. If the indicator is set, you can only record time in the time tracker for the work package if the start of the work package has been reached.
- Time Recording only before End of Plan: This indicator controls the properties of the project work packages. If the indicator is set, you can only record time in the work package's time tracker as long as the end of the work package has not been reached.
- **Favorite:** This indicator is required for favorites management in the TimeTracker.

• References:

• Components, Change Requests (Optional): When using the "Product Documentation" module, links to the product structure and change requests can be stored here..

Actions

The document class contains the following actions:

- **Suggestion System:** You can use this action to create a proposal list for processing the defined work package. The system uses the activity and the time period to determine all employees who are suitable for this task based on their skills and displays their capacities in the relevant time period..
- **Display Hourly Rates:** Use this action to display the internal and external allocation rates and see where they are stored.
- **Edit Process:** You can use this action to open the dialog for processing operations. Here you can edit basic values for the operation, assign several employees for the work package and view the workloads of the employees.
- Negate Favorite Flag: This action sets the favorite flag (see above) if it was not set or removes the flag if it was set. This action can be assigned rights using an ACL.

2025/09/09 20:04 5/5 2.02.03 Job

From:

https://infodesire.net/dokuwiki/ - Projectile-Online-Handbuch

Permanent link: https://infodesire.net/dokuwiki/doku.php?id=en:gui5:handbuch:kapitel_2:2.02.04_arbeitspaket&rev=1582543689



Last update: 2020/02/24 12:28